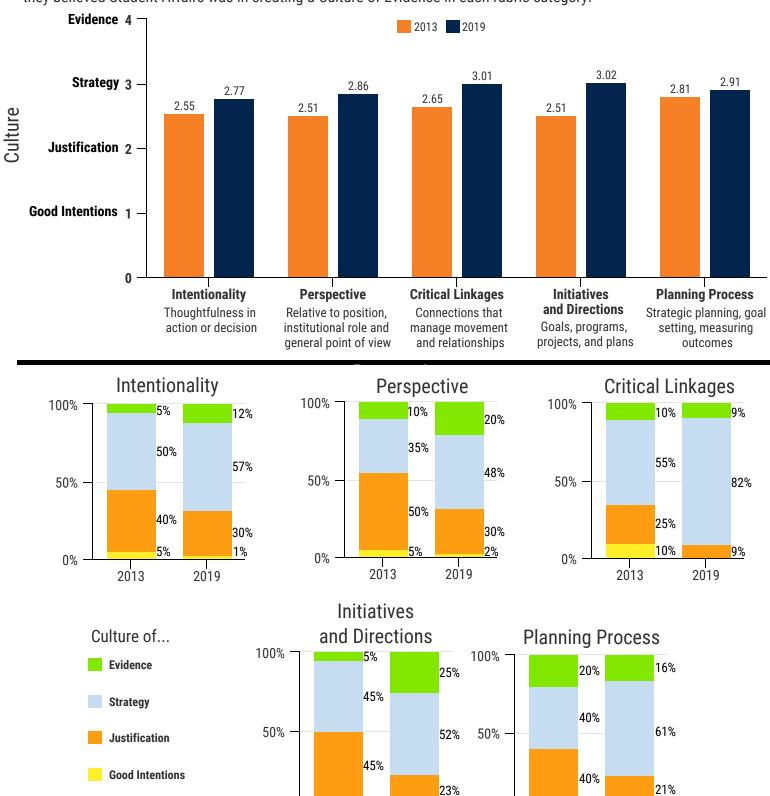
## **Measuring a Culture of Evidence**

Auburn University Student Affairs

# 2013 - 2019

Each summer, Student Affairs team members who attended the annual June Goal Summit were asked to rank where they believed Student Affairs was in creating a Culture of Evidence in each rubric category.



**Assessment & Strategic Planning** 

2019

0%

2013

2%

2019

5%

2013

0%

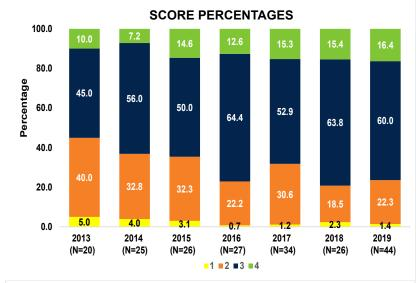
Rubric: Spurlock, R.S. & Johnston, A.J. (2012). Measuring a Culture of Evidence. In M Culp & G. Dungy (Eds.), Building a Culture of Evidence (p. 65). Washington, DC: NASPA.

### **Measuring a Culture of Evidence for Student Affairs**

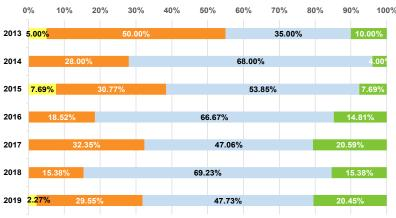
Each summer, Student Affairs team members who attended the annual June Goal Summit were asked to rank where they believed Student Affairs was in creating a Culture of Evidence in each rubric category.

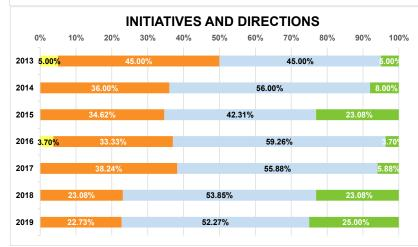
Rubric: Spurlock, R.S. & Johnston, A.J. (2012). Measuring a Culture of Evidence. In M Culp & G. Dungy (Eds.), Building a Culture of Evidence (p. 65). Washington, DC: NASPA.

- (1) Culture of Good Intentions (2) Culture of Justification
- (3) Culture of Strategy
  (4) Culture of Evidence

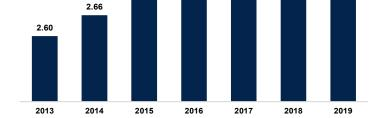


#### PERSPECTIVE

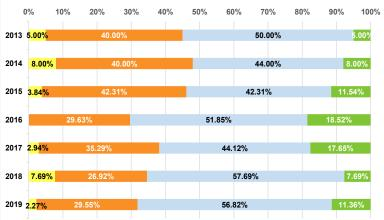




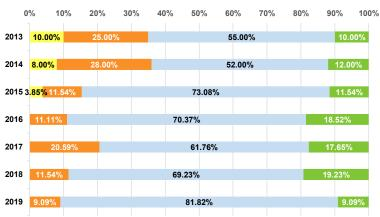
2.89 2.82 2.91



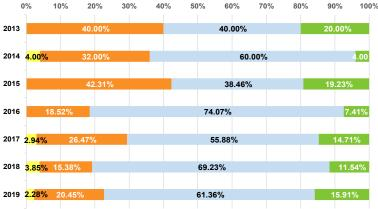
#### INTENTIONALITY



#### **CRITICAL LINKAGES**



### PLANNING PROCESS



**OVERALL SCORE AVERAGES**